AQUATIC CONSERVATION: MARINE AND FRESHWATER ECOSYSTEMS

Aquatic Conserv: Mar. Freshw. Ecosyst. 26: 1145-1154 (2016)

Published online 8 February 2016 in Wiley Online Library (wileyonlinelibrary.com). DOI: 10.1002/aqc.2622

Influence of flow diversions on giant freshwater pearl mussel populations in the Ebro River, Spain

RAFAEL ARAUJO* and MIGUEL ÁLVAREZ-COBELAS Museo Nacional de Ciencias Naturales-CSIC, Madrid, Spain

ABSTRACT

1. Freshwater mussels, historically a component of freshwater benthic invertebrate biomass, are one of the most imperilled animal groups on the planet. *Margaritifera auricularia* was once a common freshwater mussel inhabiting large rivers throughout Western Europe. It was believed to be extinct until 1996 when a few small populations were found in Spain and France.

2. Currently *M. auricularia* is one of the most endangered species in the world. The current status of this mollusc in the Ebro River was surveyed, finding a few adult specimens at only two localities, and many old, empty shells throughout the river.

3. Using a simple analysis of historical hydrological data, dramatic changes in water flow might have led to localized extirpation of this freshwater mussel.

4. Other factors contributing to the slow extirpation of this long-lived invertebrate from other areas of the Ebro Basin include the continuous reduction of water levels during the reproductive season, overharvesting for nacre, construction of impoundments, extinction of fish hosts, and impaired water quality. Copyright © 2016 John Wiley & Sons, Ltd.

Received 16 February 2015; Revised 05 October 2015; Accepted: 13 December 2015

KEY WORDS: Margaritifera auricularia; catchment; biodiversity; endangered species; invertebrates; drought; hydropower

INTRODUCTION

Freshwater mussels are one of the most imperilled animal groups on the planet, and play an extremely important role in the ecology of freshwater ecosystems as a main component of the freshwater biomass in some systems (Vaughn and Hakenkamp, 2001; Strayer *et al.*, 2004). The dramatic changes taking place in freshwater ecosystems during the last century have played a part in the large-scale disappearance of these animals, although the causal factors are largely unknown (Harding *et al.*, 1998; Lydeard *et al.*, 2004).

The greatest diversity of freshwater mussels, also known as unionoids, exists in North America, with nearly 300 different species. Of these, 37 are extinct, 73 critically imperilled, 42 imperilled, 50 vulnerable, 42 secure and 44 apparently secure (Strayer *et al.*, 2004). In Europe, where many mussel populations are in clear decline, there are only 16 native

^{*}Correspondence to: Rafael Araujo, Museo Nacional de Ciencias Naturales-CSIC, c/ José Gutiérrez Abascal 2, 28006 Madrid, Spain. E-mail: rafael@mncn.csic.es

species, belonging to six genera (Araujo and de Jong, 2015). European *Margaritifera margaritifera* populations have declined by 95% during the 20th century (Young *et al.*, 2001; Geist, 2010), whereas *Margaritifera auricularia* survives only in a single Mediterranean basin (the Ebro River in Spain; Araujo and Ramos, 2000, 2001) and in four Atlantic basins in France (Adour, Garonne-

Dordogne, Charente and Loire; Prie *et al.*, 2010). All of these basins are threatened habitats and mussel populations do not appear to be actively recruiting (Prie *et al.*, 2010). By contrast, at the end of the 19th century a single fisherman could harvest 500 kg of *M. auricularia* for nacre (the nacreous layer is the main part of the freshwater mussel's shell) on a single day in the Ebro River near

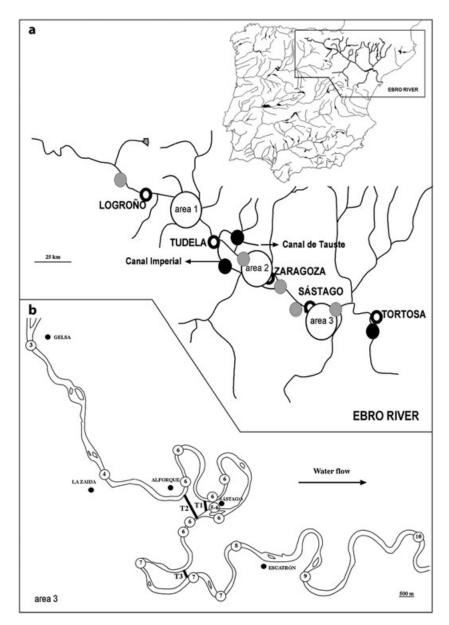


Figure 1. (a) Distribution of *M. auricularia* in the Ebro River (Spain). Black dots indicate locations of living *M. auricularia* specimens (Gómez and Araujo 2008; Araujo *et al.*, 2009), grey dots indicate historic sites of *M. auricularia*, and dots with white centre indicate town names. Large circles indicate areas of the Middle Ebro surveyed that are described in this paper. See Table 1 and Figure 1(b) for details. Area 1: surveys 1 to 4. Area 2: surveys 5 and 6. Area 3: surveys 7 to 14. (b) Area 3 of the Middle Ebro River. Numbers in circles indicate surveys (Table 1). Only one live *M. auricularia* specimen was found in survey 5. Black bars (T1, T2 and T3) show the location of tunnels for water diversion to power stations. Black dots indicate town names.

Sástago (Zaragoza) (Figure 1(A)). This is equivalent to 1300–4000 individuals, depending on whether empty or complete specimens were weighed. By 1915, mussel collecting dramatically decreased, with fishermen requiring one and a half months to collect 50 kg (Haas, 1916, 1917). There are three known populations of *M. auricularia* in the Ebro basin (Figure 1(A)): the Canal Imperial de Aragón (*c*. 5000 individuals), the Canal de Tauste (80 individuals) and the Lower Ebro (70 individuals) (Araujo and Ramos, 2001; Gómez and Araujo, 2008).

Freshwater mussels have a temporary but obligatory parasitic stage in which the larvae (glochidia) attach to the external surface or gill filaments of their vertebrate hosts (mainly fish) before metamorphosis to the free-living juvenile stage. The biology and life cycle of M. auricularia were recently described (Araujo and Ramos, 1998; Grande et al., 2001; Araujo et al., 2002, 2003). There are two known native host fish of M. auricularia glochidia: Atlantic sturgeon, Acipenser sturio (Preece et al., 1983; Araujo and Ramos, 2000) and blenny, Salaria fluviatilis (Araujo et al., 2001). Of these, only the blenny was historically common in the Ebro and probably increased M. auricularia recruitment; however, in recent years the Spanish blenny populations have decreased by 50% (Doadrio, 2001). It is already known that the distribution and abundance of host fish might be an important factor in limiting unionoid populations (Strayer, 2008).

Numerous factors have probably contributed to the drastic decline of M. auricularia populations, including the decline of host fishes, pollution, climate change and commercial exploitation (Preece et al., 1983; Altaba, 1990; Araujo and Ramos, 2001). The goal of this paper is to demonstrate how the human alteration of freshwater ecosystems has contributed to *M. auricularia* extirpation in the Ebro River (NE Spain). These results contribute to extending knowledge of the anthropogenic effects on freshwater mussels, which is essential for river restoration projects that include freshwater mussel conservation programmes (Cooksley et al., 2012; Varandas et al., 2013; Moorkens and Killeen, 2014; Quinlan et al., 2015). The species is currently listed in Appendix IV of the European Habitats Directive and in Appendix II of the Bern Convention, the two main documents outlining European biodiversity conservation regulations. *Margaritifera auricularia* is also listed as being in critical danger by the International Union for Conservation of Nature (Cuttelod *et al.*, 2011) and considered threatened with extinction by inclusion on the Spanish National Endangered Species List (Araujo and Ramos, 2001).

MATERIAL AND METHODS

Study area and mussel survey

Fourteen sampling surveys were undertaken between September 2000 and June 2006 in the Middle Ebro River to determine the status of *M. auricularia*. The stretch of river surveyed measured 25 km (Table 1; Figure 1). Some surveys were carried out in areas with an impending threat of habitat modification (e.g. dredging, crossing gas pipelines, installation of refrigeration circuits for energy plants or water pumps), while others were in habitats with historical records of *M. auricularia*. Half of the surveys were in the three meanders of the Ebro River around the locality of Sástago, downstream of Zaragoza (Aragón), where a huge population was present at the beginning of the 20th century.

The sampling design was developed so as to locate freshwater mussel beds, such as those historically cited in the Ebro. Given the zero visibility on the river bed, divers worked by touch. The sections studied were prospected by transects, closer together in areas with increased likelihood of mussels (appropriate substrates). Depending on these and other variables (e.g. river discharge), the type of transect used was decided using two methods: transverse and/or longitudinal linear (TLL) and transverse and/or longitudinal diagonal (TLD). The former was the method generally used for convenience and ease of use. The transect was formed by a 50 m long submerged rope, weighted at the centre and at each end, and marked with floating buoys. The rope was traversed along its whole length by two divers, one on each side, so that the corridor under consideration was about 4 m. This system was used in cases of strong current or unfavourable substrate for mussels (e.g. mud). Transects were traversed to reach the opposite side of the river, in the case of the transverse one, or parallel to

Survey	Date	Length surveyed (in metres)	Type of sampling	Margaritifera amicularia	Unio mancus	Potomida littoralis	Anodonta anatina
1. Arrúbal [*]	2-6 June 2003	1000	1	5 dead specimens	7 live and valves	many valves and	2 live and
2. La Rioja	18-22 July 2005	1700	2	and 5 old fragments 5 dead specimens	valves and fragments	or of the second s	16 live and
3. Navarra	12-16 Sept. 2005	3100	7	and 4 old fragments -	18 live and valves	44 live and valves	fragments 48 live and
4. Navarra [*]	5-8 June 2006	1000	1		1 live and fragments	4 live	fragments 16 live and
5. Ribera Alta 6. Zaragoza	8-11 Oct. 2002 4-15 July 2005	3000 6000	1, 2 1, 2	38 live 1 fragment	20 live and valves 179 live and manv	70 live and valves 619 live and many	fragments 24 live and valves 27 live and
7. Gelsa*	, 18-22 Sept. 2000	500	1, 2, 3)	valves 4 live and valves	valves 45 live and valves	fragments 7 live and
8. La Zaida [*]	25-29 Sept. 2000	700	1, 2, 3		2 live and valves	11 live and valves	fragments 5 live and
9. Meanders 1, 2	12-14 July 2000	Punctual	1, 2	1 live and several	10 live and many shells	10 live and many shells	fragments 59 live and
10. Meanders 1, 2	23 Sept -8 Oct. 2002	inspections 12 400	1, 2	old shells 1 recent shell and	5 live and many valves	6 live and many valves	fragments 5 live and valves
11. Meander 3	17-21 Sept. 2001	1800	1	many old fragments 4 old fragments	1 live and valves	7 live and valves	4 live and valves
(Menuza) 12. Escatrón [*]	9-12 June 2003	1600	1, 2	1 recent valve and 1 old	valves	2 live and valves	valves and
13. Gotor*	24-28 Sept. 2001	1900	1, 2	valve 15 old fragments	many valves and	many valves	tragments 1 live and valves
14. Mequinenza [*]	23-27 July 2001	1000	1	,	Iragments -	and fragments valves and fragments	valves and fragments

Table 1. Results of mussel surveys conducted between 2000 and 2006 in the Ebro River at sites where Margaritifera auricularia was historically present (Figure 1)

R. ARAUJO AND M. ÁLVAREZ-COBELAS

the shore line, in the case of the longitudinal one. Transects were moved by motorboats.

The TLD method enabled comprehensive information to be collected across a width of 10 m per transect. This was costly in effort and time, used in areas with appropriate substrate for mussels (e.g. settled gravel), but not in areas of high current. The submerged weighted rope was 10 m long. In the transverse-diagonal case, the rope was parallel to the river bank and was traversed in two directions by divers; on completing the first sub-10 m transect, one diver moved the rope making zig-zag sub-transects until reaching the opposite bank. In the case of longitudinal-diagonal transects, the same operation was performed but followed the shore line. In areas with high densities of mussels, divers picked up bottom samples along transects, subsequently washing them on the shore with a water pump and a sieve $(2 \times 2 \text{ cm})$. In shallow areas, where it was not possible to use scuba equipment, the survey was conducted by wading using tactile searches and waterscopes. All live mussels found were collected, identified, measured and returned to their original location.

Discharge analysis

Like many freshwater mussels, *M. auricularia* is strongly dependent upon continuous water flow for food, reproduction and fish vectors (Strayer, 2008; Moorkens and Killeen, 2014). Therefore, the discharge in environments harbouring *M. auricularia* is likely to be one of the key variables for its continued occurrence. In this way, the long-term flow datasets in the areas where the species was historically recorded in the Ebro River were studied for an area where the species reached high numbers in the early 20th century.

The sampling reach comprised three meanders and was one of the first in Spain to have hydropower stations installed (Figure 1(B)). The first tunnel (T1, maximum capacity 50 m³ s⁻¹), diverted water from the second meander and was built in 1908 to provide energy to a calcium carbide factory. A second tunnel (T2, maximum capacity 200 m³ s⁻¹), connecting the first two meanders opened in 1929, while a third tunnel (T3, maximum capacity 252 m³ s⁻¹), which diverted water from the third meander, was built in the 1950s (Guillén and Ríos, 1994).

Discharge data were gathered from the Ebro Water Authority, which recorded daily discharge at Zaragoza from 1913-1933 and 1943-2010 at a site 64 km upstream from the study reach; Zaragoza is the closest discharge station to Sástago where longterm data have been recorded. Unfortunately, no discharge records were available between 1933 and 1943. There are no significant tributaries between the Zaragoza gauge station and Sástago. Only temporary streams may occasionally increase Ebro discharge, albeit in small quantities, but they are offset by frequent illegal pumping that diverts some water upstream of Sástago. Minor water diversions have existed between the discharge recording location and the mussel sampling sites in this catchment since 1913, but they are negligible.

Monthly discharge was computed to make analysis easier by multiplying daily discharge times by the number of days in each month. The historical daily flow data at the meanders and after T1 and T2 between 1999 and 2002 were used to calculate how often discharge was negligible in these meanders owing to the diversion of flow to these hydropower stations. We hypothesized that periods of channel dryness had the largest impact on mussel population recruitment (i.e. periods coinciding with release of juveniles, usually between April and May) (Araujo et al., 2001, 2003). Using monthly discharge data, the years with periods of channel dryness during the first five months of juvenile life were determined to know if nil discharge could be deleterious for the long-term survival of M. auricularia.

Age assessment

One valve of two recently dead specimens of M. auricularia from the Ebro River (length 153 cm) and the Canal Imperial (length 149 cm) were sectioned to study their age, based on the number of growth rings (Clark, 1980; Neves and Moyer, 1988). The specimens were sectioned in an oblique direction from the umbo towards the postero-ventral region to cover the longest distance. These thin sections were then polished using carborundum and observed under optical and binocular microscopes (Araujo *et al.*, 2014). Each growth ring, or intra-shell periostracum layer (Checa, 2000), was considered as one year. The approximate age of living specimens of M. *auricularia* was inferred by comparing shell lengths with the sectioned specimens.

RESULTS

Records of *M. auricularia* in the Ebro basin

Living M. auricularia were found in only two localities (Table 1), both of which were altered 'flow refuge' habitats (Strayer et al., 2004) reminiscent of the historic natural dynamics of the Ebro River (Ollero, 1996): the braided channels of the Ribera Alta (area 2 in Figure 1), with 38 individuals found in a large mud layer and one individual from the second meander near Sástago (area 3 in Figure 1). In the two sectioned shells the number of growth rings do not mark the exact number of years, because during the first 10 years no periostracum layers are included in the shell. Nevertheless, the shells analysed by thin section had more than 50 marked growth rings. All living specimens collected were larger than 150 mm and hence older than 50 years.

Effects of discharge on *M. auricularia* survival

Using data from the historical daily flow records at the meanders (from 1913–1933 and 1943–2010) and

daily water turbinated for T1 and T2 between 1999 and 2002 (data not shown), the potential impact of these two power stations on M. auricularia populations was calculated. The second meander was dry for at least five consecutive months each year, probably having a lethal impact on mussel populations in this reach (Figure 2, 3). Throughout the study period, discharge was infrequently higher than 240 m³ s⁻¹ during the five months of each year when the release of *M. auricularia* juveniles is more likely. Surplus water, only present after the amount of discharge had been diverted to the power plants, reached the extent of a meander in eight years only (1953, 1961, 1962, 1963, 1972, 1977, 1992 and 1993). The consecutive transformation of meanders into long pools between dams would have affected the early months of life for juveniles, which are usually released between April and May (Araujo et al., 2001, 2003), thus having a potentially large impact on species extirpation. Between 1908 and 1929, when only T1 was functional, flow impacts were presumably lower.

DISCUSSION

Results suggest that the management of a hydropower plant during the first half of the 20th century resulted in the extirpation of the last large population of M. *auricularia* in the Ebro Basin and the Iberian Peninsula. Nevertheless, extirpation of M. *auricularia* is not the result of a single cause. Other necessary

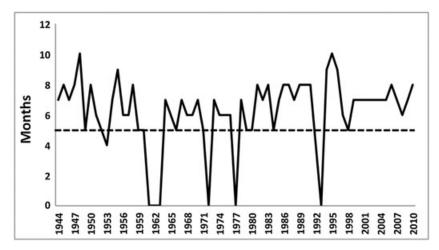


Figure 2. Discharge diversion at power station T2 in the Ebro River from 1943 to 2010. A lethal impact on the *M. auricularia* population might have occurred when T2 diverted water flow (between 25 and 240 m³ s⁻¹) for more than five consecutive months (dashed line).




Figure 3. Area of the Ebro River at the meanders with the power station tunnel closed (a) and open (b).

conditions for *M. auricularia* recovery are clean water and uncontaminated sediment, which depend on natural water flow through river meanders (Moorkens and Killeen, 2014). Over the course of time, the synergistic action of mussel overfishing. discharge flows from two chemical factories, absence of native host fishes, pig farms, increase of agricultural plots and irrigation in 'isolated bypass reaches', probably contributed also to the demise of this species (Vaughn and Taylor, 2000; Strayer, 2008; Quinlan et al., 2015). Similar synergistic actions are likely to have modified mussel habitats including the braided channels of the Upper Ebro River at the Ribera Alta (area 2 in Figure 1), where mussel populations were buried under layers of silt. The conditions necessary for supporting healthy M. auricularia populations in the Ebro have disappeared and been replaced by those favouring human development (Barrera, 1999), thus leading to impoverished biodiversity. For instance, the irrigated area in the basin rose from 420 000 ha in 1926 to

783 948 ha 75 years later, and the discharge of the Ebro River has diminished concurrently. Other habitat modifications, which were extensive during the second half of the 20th century, included the 40% decrease in the area covered by autochthonous vegetation (Ollero, 1996) and the building of thousands of water control structures (e.g. small dams, breakwaters and jetties). At present 46% of the Middle Ebro shores (318 km) are flanked by these structures (Ollero, 1996; Barrera, 1999). In addition, 65 impoundments were constructed to regulate the modern Ebro River basin, the first one located at the mouth of the river (maximum volume 540 hm³), followed by the construction of the large (1534 hm³) Mequinenza impoundment during the 1960s.

There are growing concerns about the impacts of fragmentation and flow regulation structures on the health of freshwater mussel populations (Layzer et al., 1993; Layzer and Madison, 1995; Vaughn and Taylor, 1999; Hardison and Layzer, 2000). Furthermore, more recent work demonstrates that at least M. margaritifera is adapted to a combination of stable substrate conditions that are kept clean through high water velocities with low fine sediment infiltration (Cooksley et al., 2012; Moorkens and Killeen, 2014; Quinlan et al., 2015). The impact of these structures is most damaging to rarer species and species with narrow requirements for host fish (e.g. M. auricularia), as they act as fish dispersal barriers, increase fine sediment levels and create unfavourable interstitial water chemistry (Strayer, 2008; Moorkens and Killeen, 2014). Several studies have also reported the lethal effect of un-ionized ammonia from industrial, municipal and agricultural wastewaters on juvenile freshwater mussels (Newton, 2003; Straver and Malcom, 2012). All these environmental changes have occurred at the same time as a dramatic modification of the Ebro fish fauna. Of the 46 taxa in the basin, 27 are indigenous and 19 introduced (Sostoa and Lobón, 1989; Franch et al., 2008; Miranda et al., 2010; Doadrio, pers. comm.). Of the two known native host species for M. auricularia historically present in the Ebro, the Atlantic sturgeon (Acipenser sturio) is currently extirpated (Sostoa and Lobón, 1989) and blenny (Salaria fluviatilis) populations have decreased by 50% in recent years (Doadrio, 2001), making mussel

recruitment unlikely. Living specimens of the three other freshwater mussels native to the Ebro were found in nearly all the localities surveyed (Table 1), but at lower abundance than expected, especially in areas that maintain braided channels. The poor survival of these species, which were previously abundant (Haas, 1916; 1917), could be due to their shorter life-cycle and a greater number of potential host fishes (Araujo *et al.*, 2005).

At the basin scale, many factors difficult to define drive the distribution of mussel populations (Strayer, 2008). However, the diversion of water from the Sástago meanders may be directly responsible for *M. auricularia* extirpation at this site. Populations in these meanders probably represent one of the few source populations (Strayer et al., 2004; Strayer, 2008) in the Ebro Basin. This is a paradigmatic example of an invertebrate undergoing slow steady extirpation for > 70 years ('extinction debt') owing to the interaction between man-made changes in habitat quality and the unique biology of these animals (i.e. slow growth rate, complex life history and long lifespan). Although these relict populations persist under harsh environmental conditions, they may take several decades to disappear following habitat changes because of their long lifespan (Dynesius and Nilsson, 1994; Harding et al., 1998; Rowe, 2008). Artificial structures in rivers are integral to the social and economic landscape, but existing structures (i.e. hydroelectric power stations) should not be considered as fixed components of the catchment hydrology (Cooksley et al., 2012; Varandas et al., 2013). The results reported on the changes in water flow that probably led to the extirpation of M. auricularia in the Ebro pave new research paths, which will be important for whole-catchment restoration projects, including freshwater mussel conservation programmes.

ACKNOWLEDGEMENTS

Sampling surveys were supported by FMC Foret S. A., Enagas, Gas Natural, INYPSA, Hidroeléctrica La Zaida, Edison Mission Energy and EID Consultores. Thanks also to Gobierno de Aragón (DGA), Instituto Aragonés de Gestión Ambiental (INAGA), Agenda 21 Local of the Zaragoza local government, Gobierno de Navarra (Departamento de Medio Ambiente, Ordenación del Territorio y Vivienda del Servicio de Conservación de la Biodiversidad) and Gobierno de La Rioja (Área de flora, fauna, caza y pesca de la Dirección General del Medio Natural). Dive sampling was conducted by the team of Serveis Integrals Subacuatics. We are also grateful to A. Romero, I. Gómez, Agentes de Protección de la Naturaleza (Aragón, Navarra and La Rioja), Fire brigade of Zaragoza and Navarra and personnel from SODEMASA for their help in the surveys. Data on the historical daily flow of the Ebro at the meanders were supplied by the Ebro Water Authority (http://hercules.cedex.es/ anuarioaforos/afo/estaf-codigo.asp). Data on the daily flow for T1 and T2 between 1999 and 2002 were supplied by the manager of the hydrological plant T1. Finally, our deepest thanks go to three anonymous referees for their constructive criticism of the manuscript.

REFERENCES

- Altaba CR. 1990. The last known population of the freshwater mussel *Margaritifera auricularia* (Bivalvia, Unionoida): a conservation priority. *Biological Conservation* **52**: 271–286.
- Araujo R, de Jong Y. 2015. Fauna Europaea: Mollusca Bivalvia. Biodiversity Data Journal 3: e5211. doi:10.3897/BDJ.3.e5211.
- Araujo R, Ramos MA. 1998. Description of the glochidium of Margaritifera auricularia (Spengler, 1793) (Bivalvia, Unionidae). Philosophical Transactions of the Royal Society of London B 353: 1553–1559.
- Araujo R, Ramos MA. 2000. Status and conservation of the relict giant European freshwater pearl mussel *Margaritifera auricularia* (Spengler, 1793). *Biological Conservation* **96**: 233–239.
- Araujo R, Ramos MA. 2001. Action Plans for Margaritifera auricularia and Margaritifera margaritifera. Nature and Environment Council of Europe Publishing: Strasbourg.
- Araujo R, Bragado D, Ramos MA. 2001. Identification of the river blenny, *Salaria fluviatilis*, as a host to the glochidia of *Margaritifera auricularia. Journal of Molluscan Studies* **67**: 128–129.
- Araujo R, Cámara N, Ramos MA. 2002. Glochidium metamorphosis in the endangered freshwater mussel *Margaritifera auricularia* (Spengler, 1793): a histological and scanning electron microscopy study. *Journal of Morphologie* 254: 259–265.
- Araujo R, Quirós M, Ramos MA. 2003. Laboratory propagation and culturing of juveniles of the endangered freshwater mussel *Margaritifera auricularia* (Spengler, 1793). *Journal of Conchology* **38**: 53–60.
- Araujo R, Gómez I, Machordom A. 2005. The identity and biology of *Unio mancus* (= *U. elongatulus*) (Bivalvia:

Unionidae) in the Iberian Peninsula. *Journal of Molluscan Studies* **71**: 25–31.

- Araujo R, Madeira, MJ, Ayala, I. 2009. Estudio del estado actual de conservación de *Margaritifera auricularia* en las aguas del río Ebro. Informe final. CSIC-ACEBI. Madrid.
- Araujo R, Delvene G, Munt M. 2014. Presence and implications of organic layers in fossil and extant Unionoida (Mollusca, Bivalvia). *Journal of Molluscan Studies* 80: 74–83.
- Barrera M. 1999. *Las aguas del Ebro*. Aguas de la Cuenca del Ebro S. A.: Zaragoza.
- Checa A 2000. A new model for periostracum and shell formation in Unionidae (Bivalvia, Mollusca). *Tissue and Cell* **32**: 405–416.
- Clark GR. 1980. Study of molluscan shell structure and growth lines using thin sections. In Skeletal Growth of Aquatic Organisms. Biological Records of Environmental Change, Rhoads DC, Lutz RA (eds). Plenum Press: New York and London; 603–616.
- Cooksley SL, Brewer MJ, Donnelly D, Spezia L, Tree A. 2012. Impacts of artificial structures on the freshwater pearl mussel Margaritifera margaritifera in the River Dee, Scotland. Aquatic Conservation: Marine and Freshwater Ecosystems 22: 318–330.
- Cuttelod A, Seddon M, Neubert E. 2011. European Red List of Non-marine Molluscs. Publications Office of the European Union: Luxembourg.
- Doadrio I (ed.). 2001. Atlas y Libro Rojo de los Peces Continentales de España. Ministerio de Medio Ambiente, Dirección General de Conservación de la Naturaleza: Madrid.
- Dynesius M, Nilsson C. 1994. Fragmentation and flow regulation of river systems in the Northern third of the world. *Science* **266**: 753–762.
- Franch N, Clavero M, Garrido M, Gaya N, López V, Pou Q, Queral JM. 2008. On the establishment and range expansion of oriental weatherfish (*Misgurnus anguillicaudatus*) in NE Iberian Peninsula. *Biological Invasions* 10: 1327–331.
- Geist J 2010. Strategies for the conservation of endangered freshwater pearl mussels (*Margaritifera margaritifera* L.): a synthesis of conservation genetics and ecology. *Hydrobiologia* **644**: 69–88.
- Gómez I, Araujo R. 2008. Channels and ditches as the last shelter for freshwater mussels. The case of *M. auricularia* and other naiads inhabiting the mid Ebro River basin, Spain. *Aquatic Conservation: Marine and Freshwater Ecosystems* 18: 658–670.
- Grande C, Araujo R, Ramos MA. 2001. The gonads of Margaritifera auricularia (Spengler, 1793) and Margaritifera margaritifera (L. 1758) (Bivalvia: Unionoidea). Journal of Molluscan Studies 67: 27–35.
- Guillén AI, Ríos C (eds). 1994. *Recuerdos de Sástago*. Grupo Cultural Caspolino, Publ. 76. Caspe.
- Haas F 1916. Sobre una concha fluvial interesante (*Margaritana auricularia*, Spglr.) y su existencia en España. *Boletín de la Sociedad Aragonesa de Ciencias Naturales* 15: 33–45.
- Haas F 1917. Estudios sobre las Náyades del Ebro. *Boletín de la Sociedad Aragonesa de Ciencias Naturales* 16: 71–82.
- Harding JS, Benfield EF, Bolstad PV, Helfman GS, Jones EBD. 1998. Stream biodiversity: the ghost of land use past. *Proceedings of the National Academy of Sciences USA* **95**: 14843–14847.
- Hardison BS, Layzer JB. 2000. Relations between complex hydraulics and the localized distribution of mussels in

three regulated rivers. Regulated Rivers: Research and Management 17: 77–84.

- Layzer JB, Madison LM. 1995. Microhabitat use by freshwater mussels and recommendations for determining their instream flow needs. *Regulated Rivers: Research and Management* **10**: 329–345.
- Layzer JB, Gordon ME, Anderson RM. 1993. Mussels: the forgotten fauna of regulated rivers. A case study of the Caney Fork River. *Regulated Rivers: Research and Management* **8**: 63–71.
- Lydeard C, Cowie RH, Ponder WF, Bogan AE, Bouchet P, Clarck SA, Cummings KS, Frest TJ, Gargominy O, Herbert DG, et al. 2004. The global decline of nonmarine molluscs. *BioScience* 54: 321–330.
- Miranda R, Leunda PM, Oscoz J, Vilches A, Tobes I, Madoz J, Martínez-Lage J. 2010. Additional records of non-native freshwater fishes for the Ebro river basin (Northeast Spain). *Aquatic Invasions* **5**: 291–296.
- Moorkens EA, Killeen IJ. 2014. Assessing near-bed velocity in a recruiting population of the endangered freshwater pearl mussel (*Margaritifera margaritifera*) in Ireland. *Aquatic Conservation: Marine and Freshwater Ecosystems* **24**: 853–8562.
- Neves RJ, Moyer SN. 1988. Evaluation of techniques for age determination of freshwater mussels (Unionidae). *American Malacological Bulletin* **6**: 179–188.
- Newton TJ. 2003. The effects of ammonia on freshwater unionid mussels. *Environmental Toxicology and Chemistry* **22**: 2543–2544.
- Ollero A. 1996. *El Curso Medio del Ebro*. Consejo de Protección de la Naturaleza, Serie Investigación: Zaragoza.
- Prie V, Bousquet P, Serena A, Tabacchi E, Jourde P, Adam B, Deschamps T, Charneau M, Tico T, Bramard M, Cochet G. 2010. Nouvelles populations de Grande Mulette *Margaritifera auricularia* (Spengler, 1793) (Mollusca, Bivalvia, Margaritiferidae) découvertes dans le Sud-ouest de la France. *MalaCo* 6: 294–297.
- Preece RC, Burleigh R, Kerney MP, Jarzembowski EA. 1983. Radiocarbon age determination of fossil *Margaritifera auricularia* (Spengler) from the River Thames in West London. *Journal of Archaeological Science* **10**: 249–57.
- Quinlan E, Gibbins C, Malcolm I, Batalla R, Vericat D, Hastie L. 2015. A review of the physical habitat requirements and research priorities needed to underpin conservation of the endangered freshwater pearl mussel Margaritifera margaritifera. Aquatic Conservation: Marine and Freshwater Ecosystems 25: 107–124.
- Rowe CL. 2008. Life histories, contaminants, and potential emerging threats to long-lived vertebrates. *BioScience* 58: 623–631.
- Sostoa A, Lobón J. 1989. Fish and fisheries of the River Ebro: actual state and recent history. In *Historical Change of Large Alluvial Rivers: Western Europe*, Petts GE (ed). John Wiley: Chichester; 233–247.
- Strayer DL. 2008. Freshwater Mussel Ecology. A Multifactor Approach to Distribution and Abundance. University of California Press: Berkeley, CA.
- Strayer DL, Malcom HM. 2012. Causes of recruitment failure in freshwater mussel populations in southeastern New York. *Ecological Applications* 22: 1780–1790.
- Strayer DL, Downing JA, Haag WR, King TL, Layzer JB, Newton TJ, Nichols SJ. 2004. Changing perspectives on

Aquatic Conserv: Mar. Freshw. Ecosyst. 26: 1145-1154 (2016)

pearly mussels, North America's most imperilled animals. *BioScience* **54**: 429–439.

- Varandas S, Lopes-Lima M, Teixeira A, Hinzmann M, Reis J, Cortes R, Machado J, Sousa R. 2013. Ecology of southern European pearl mussels (*Margaritifera margaritifera*): first record of two new populations on the rivers Terva and Beça (Portugal). Aquatic Conservation: Marine and Freshwater Ecosystems 23: 374–389.
- Vaughn CC, Hakenkamp CC. 2001. The functional role of burrowing bivalves in freshwater ecosystems. *Freshwater Biology* 46: 1431–146.
- Vaughn CC, Taylor CM. 1999. Impoundments and the decline of freshwater mussels: a case study of an extinction gradient. *Conservation Biology* **13**: 912–920.
- Vaughn CC, Taylor CM. 2000. Macroecology of a hostparasite relationship. *Ecography* 23: 11–20.
- Young M, Cosgrove P, Hastie L. 2001. The extent of, and causes for, the decline of a highly threatened naiad: *Margaritifera margaritifera*. In *Ecology and Evolutionary Biology of the Freshwater Mussels Unionoidea*, Bauer G, Wächtler K (eds). Springer: Berlin; 337–357.